Planning and Community Development Committee Dashboard October FY 2022 Activity



262 Apps Under 1 Roof FY 22 Goal is 450



21 DHS Encampment Events



211 Apps
Minor Repair Program
FY 22 Goal is 175



93%
Haven total Enrollment
and Occupancy Rate



518 Apps Owner Occupied Rehab FY 22 Goal is 80

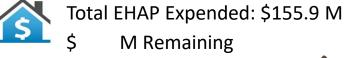


Number of clients exiting Haven to permanent housing

95



Total People Assisted by EHAP: 136,448





Eviction Update
Households receiving Right to Counsel legal aid: 1,128
Court Team Tracked Resets: 1,764 Dismissals: 1,263

Under 1 Roof Program – FY 22 Update

262/450 Slots Filled

Summary of FY 22 Under 1 Roof Applicants							
Council District	# Slots per CD	# Apps Received as of 10/15	# Apps Selected as of Nov 5	# Slots Remaining as of Nov 8			
1	55	18	18	37			
2	70	34	34	36			
3	70	65	65	5			
4	40	26	26	14			
5	85	100	85	-15			
6	36	12	12	24			
7	35	15	15	20			
8	20	7	7	13			
9	19	0	0	19			
10	20	0	0	20			
	450	277	262	173			

Minor Repair Program – FY 22 Update

145/175 Slots Filled

Council District	# FY 22 MR Slots	# MR Applications Received per CD	Avg Age of Homeowner per CD
1	19	19	67
2	19	38	65
3	21	30	65
4	19	27	64
5	22	50	68
6	18	15	67
7	19	21	67
8	10	3	59
9	10	1	91*
10	18	7	65
	175	211	

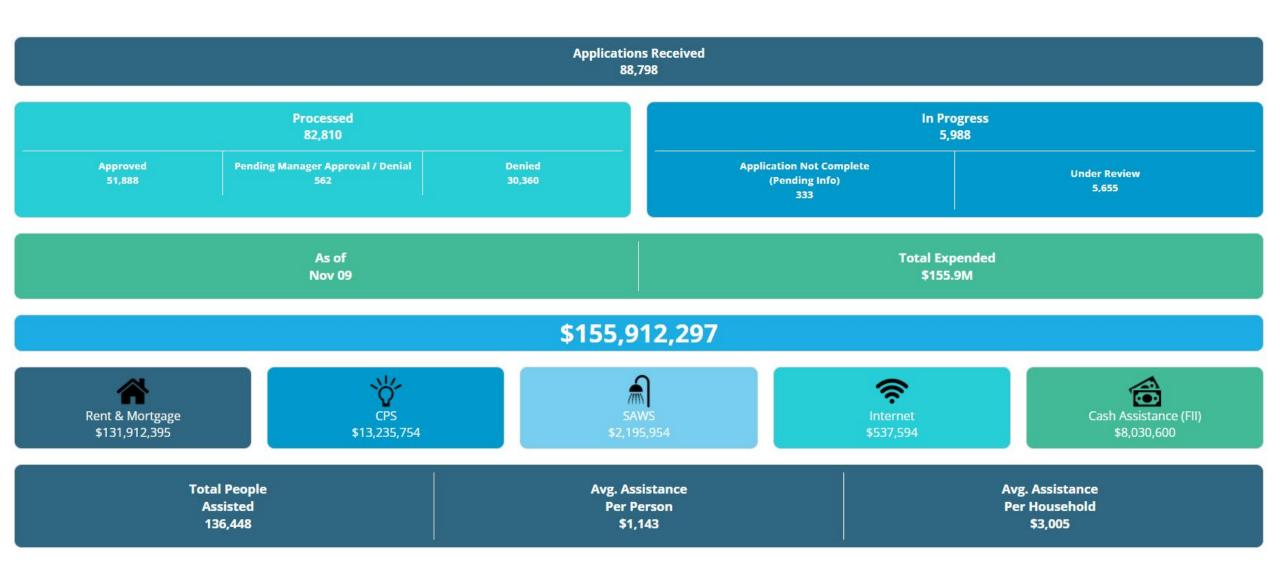
^{*}One applicant

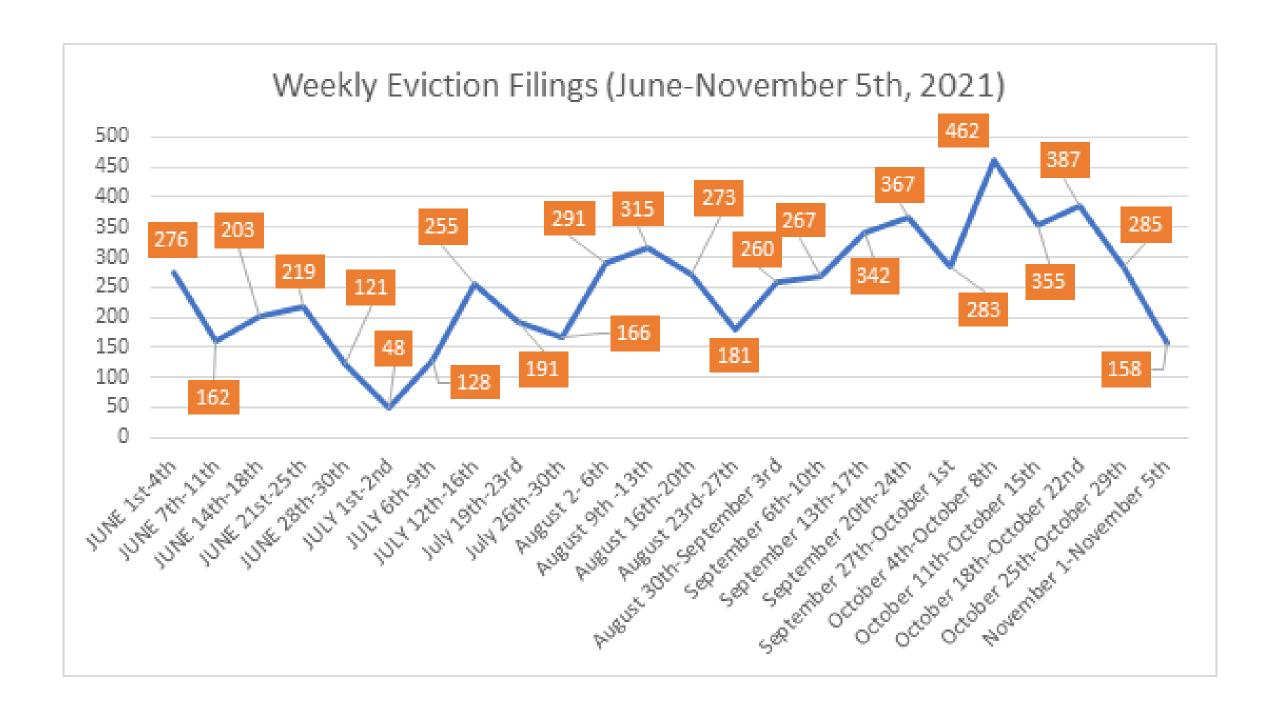
Owner-Occupied Rehab Program – FY 22 Update

80/80 Slots Filled

Council District	# FY 22 Slots	# OOR Apps Received per CD	Avg Age of Applicant per CD
1	10	89	63
2	24	54	64
3	14	77	62
4	6	53	60
5	18	183	67
6	3	28	59
7	3	28	67
8	1	1	57
9	0	0	NA
10	1	5	60
	80	518	

Neighborhood & Housing Services Department Emergency Housing Assistance Program (EHAP) Dashboard As of November 9,2021





DHS Homeless Services

Metric	October 2021	FY 2022 Projected
Number of DHS coordinated encampment events	21	220
Clients engaged in active case management by DHS street outreach	122	250
Total 311 calls responded to by DHS street outreach	92	225
Number of clients exiting Haven for Hope Campus to permanent housing	95	N/A
Haven for Hope total enrollment and occupancy rate	93%	N/A
Homeless Connections HOTLINE total number of calls responded (handled)	1,146	N/A